## **DRINKING TROUGH**

**Drinking Trough & Taps** 

With outlet fittings configured to your requirements and a 60mm boxed splashback, this drinking trough is ideal for many applications.







- Constructed from 1.2mm 304 grade satin stainless steel
- Left or right hand drain outlets available
- Available in 6 lengths as required, or ask us about custom jobs
- Radius external and internal corners for safety and easy cleaning
- 900mm, 1200mm, 1500mm, 1800mm, 2400mm and 3000mm available off the shelf
- Bubbler fittings include silicone mouthguard
- Choice of lever handle (for young children) or push button dispensing on bubbler and bottle filler
- Simply choose your length of trough, then add your outlets to suit
- Mix and match to best meet your needs
- Outlets are available pre-plumbed or just on a supply basis for DIY installs.

Suggested mounting height for drinking trough:

- Infant 550mm
- Primary 700mm
- Secondary 900mm

Suggested mounting height for wash trough:

- Infant 550mm
- Primary 650mm
- Secondary 700mm





T-3MSS-BUB90P

T-3MSS-BFL





T-3MSS-BUB90L

T-3MSS-BFP

	Model Selection
PWD-900L / PWD-900R	3monkeez Wall-mounted drinking trough 900mm, 304SS, recommend 2 outlets (LH or RH drain)
PWD-1200L / PWD-1200R	3monkeez Wall-mounted drinking trough 1200mm, 304SS, recommend 3 outlets (LH or RH drain)
PWD-1500L / PWD-1500R	3monkeez Wall-mounted drinking trough 1500mm, 304SS, recommend 3 outlets (LH or RH drain)
PWD-1800L / PWD-1800R	3monkeez Wall-mounted drinking trough 1800mm, 304SS, recommend 4 outlets (LH or RH drain)
PWD-2400L / PWD-2400R	3monkeez Wall-mounted drinking trough 2400mm, 304SS, recommend 5 outlets (LH or RH drain)
PWD-3000L / PWD-3000R	3monkeez Wall-mounted drinking trough 3000mm, 304SS, recommend 6 outlets (LH or RH drain)
T-3MSS-BUB90L	3monkeez drinking trough horizontal lever handle bubbler with silicone mouthguard
T-3MSS-BUB90P	3monkeez drinking trough horizontal push button bubbler with silicone mouthguard
T-3MSS-BFL	3monkeez drinking trough horizontal lever handle bottle filler
T-3MSS-BFP	3monkeez drinking trough horizontal push button bottle filler

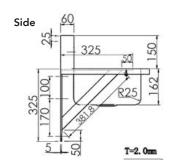





### **TECHNICAL SPECIFICATIONS**

#### **PWD Drinking Trough**

- Constructed from 1.2mm 304 grade satin stainless steel
- 150mm boxed splashback
- Tap holes as required
- External and internal corners
- Available pre-plumbed
- Custom sizes available



# T=2.0mm



#### T-3MSS-BUB90P

- Full S/S construction
- Unique silicone mouthguard that protects teeth
- ½" FI BSP inlet
- Self-closing valves for water efficiency
- Working pressure range 150kPa-500kPa
- Maximum operating temperature 40 degrees
- WELS 6 Star 1.5LPM

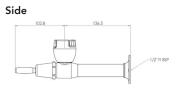
## Front Side Top 963.7 944.6

#### T-3MSS-BUB90L

- Full S/S construction
- Unique silicone mouthguard that protects teeth
- 1/2" FI BSP inlet
- Self-closing valves for water efficiency
- Working pressure range 150kPa-500kPa
- Maximum operating temperature 40 degrees
- WELS 6 Star 1.5LPM

## Ø63.7 g

Front





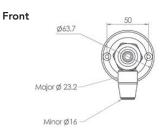
#### T-3MSS-BFP

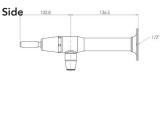
- Full S/S construction
- 1/2" FI BSP inlet
- Self-closing valves for water efficiency
- WELS 6 Star 1.5LPM
- Working pressure range 150kPa-500kPa
- Maximum operating temperature 40 degrees

# Front Side 56.5 136.5 Top 50 Spout Major Ø 23.2 Spout Minor Ø 16

#### T-3MSS-BFL

- Full S/S construction
- ½" FI BSP inlet
- Self-closing valves for water efficiency
- WELS 6 Star 1.5LPM
- Working pressure range 150kPa-500kPa
- Maximum operating temperature 40 degrees









**Phone Numbers**Sales: 1300 278 226
Service: 1800 278 226

**Address** U14, 2-12 Knobel Court Shailer Park QLD 4128 Internet
www.aquacooler.com.au
info@aquacooler.com.au